Annotation of Heterogeneous Database Content for the Semantic Web

Eero Hyvönen, Mirva Salminen, and Miikka Junnila

University of Helsinki, Department of Computer Science Helsinki Institute for Information Technology (HIIT) {firstname.lastname}@cs.helsinki.fi, http://www.cs.helsinki.fi/group/seco/

Abstract. This paper discusses the problem of annotating semantically interlinked data that is distributed in heterogeneous databases. The proposed solution is a semi-automatic process that enables annotation of database contents with existing ontologies with little adaptation and human intervention. A technical solution to the problem is proposed based on semantic web technologies, and a demonstrational implementation that combines three Finnish museum databases is discussed.

1 Introduction

A crucial question for the breakthrough of the Semantic Web approach is how easily the needed metadata can be created. Annotating data by hand is laborious and resourceconsuming and usually economically infeasible with larger datasets. Automation of the annotation process is therefore needed. The problem of automating the annotation process is the more severe the more heterogeneous the data is. This paper addresses the problem of annotating heterogeneous and distributed data with a set of shared domain ontologies (within a single application domain). The problem is approached through a real life case study by describing the annotation process developed for the MUSEUM-FINLAND¹ [5,6] semantic portal. This application publishes cultural collection data from several heterogeneous distributed museum databases in Finland.

We designed an annotation process for MUSEUMFINLAND to bring museum item descriptions into the Semantic Web. The goal of the annotation process is to transform the heterogeneous local databases into a global, syntactically and semantically interoperable knowledge base in RDF(S) format. This knowledge base conforms to a set of global domain ontologies and the services provided by MUSEUMFINLAND to endusers, i.e., view-based semantic search and browsing, are based on it.

The annotation process was designed to meet two requirements: First, new museum collections need to be imported into the MUSEUMFINLAND portal as easily as possible and with as little manual work and technical expertise as possible. Second, the museums should have maximal local freedom in annotations and need to commit to only necessary restrictions and complications imposed by the portal and the other content providers. For example, two museums may use different terms for the same thing. The

¹ http://museosuomi.cs.helsinki.fi

system should be able to accept the different terms as far as the terms are consistently used and their local meanings - with respect to the global reference ontologies - are provided.

Figure 1 depicts the whole annotation process that consists of three major parts:

- Syntactic Homogenization. Since the data in museum databases is syntactically heterogeneous, the first step involves reaching syntactic interoperability by representing the database contents in a common syntax. A way of defining the common syntax is to specify an XML schema that all the different content providers can agree on. This task is simplified by the fact that the heterogeneous databases have a homogeneous domain: they contain cultural metadata about artifacts and historical sites, which means that data items have similar features. For instance, all museum artifacts have features such as object type, material, place of usage, etc. This data can be exported from the different databases into syntactically uniform XML form [9]. Syntactic homogenization is illustrated by the arrow on the left in1.
- **2. Terminology Creation.** To define the meaning of the terms and linguistic patterns used in the XML representation (and in the databases), we need to connect them to the global ontological concepts shared by the portal content providers. The mapping from literal values to concepts is called a *terminology*. In MUSEUMFINLAND, the terminology is created with the help of a tool called Terminator (lower arrow in figure 1).

A problem in terminology creation is that the museums and catalogers use different vocabularies and describe their collection contents in differing manners. From a practical viewpoint, such local variance should be tolerated and should not impose terminological restrictions to other museums. In order to make MUSEUMFINLAND flexible with respect to variance in terminologies used at different museums, the term ontology has been separated from the domain ontologies. In our approach, the museums can share globally agreed term definitions but also override them with their own local term definitions without any need to change the shared domain ontologies or global term definitions.

3. Annotation Creation. During the annotation creation process the XML data containing the museum item descriptions is enriched with references to the ontological definitions. This process is based on the terminologies and makes the heterogeneous collection data semantically interoperable with respect to the set of underlying domain ontologies. In MUSEUMFINLAND, a tool called Annomobile has been created to automate the annotation process (arrow on the right in figure 1).

In the following, these three parts of the process are discussed in more detail.

2 Syntactic Homogenization

The museum databases are both distributed and heterogeneous, i.e. the databases are situated in physically different places, the used database systems are made by different manufacturers, and their logical structure (schemes, tables, fields, names, etc.) may vary.

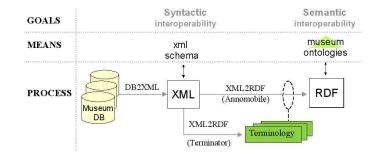


Fig. 1. The content creation process in MUSEUMFINLAND.

The first step of combining domain data from multiple sources is, thus, gaining syntactic interoperability. This task is highly system dependent. For example on the level of structure, combining collection data means that the collection record data fields meaning the same thing but under different labels in different databases, such as "name of object" and "object name", are identified as the same, common labels are given to the fields, and a common way of representing collection data is agreed upon.

The combining can be done by agreeing on a shared presentation language for collection data. When the museums have agreed on this, the transmission, combination, and WWW publishing of the collections becomes significantly easier. In the MUSEUM-FINLAND system, the combination of museum data at the structural level is based on a common XML schema. This schema is used to express the collection data to be published on the WWW. It also serves as the ground for semantic annotation.

The transformation procedure from database to XML depends on the database schema and system at hand, and is described more in detail in [9]. For the portal version currently on the web, we created database to XML transformers for four different database systems used in three different museums.

3 Terminology Creation

A terminology defines a mapping between terms and concepts. This makes automation of the annotation process possible. Figure 2 illustrates the role of terminology as a mediating layer between the conceptual layer and the data layer. On the top is the concept layer that is described by a set of global domain ontologies. Under that is the terminology layer that contains all the terms used for describing different things that relate to the domain. The terminology layer is broader than the concept layer, since concepts can be expressed in various ways. Under the terminology layer is the largest of the layers, the data to be annotated. Terminologies used in different databases intersect on the terminology layer but may have non-overlapping parts as well.

A term on the terminology layer is usually used as a value in several data items at the data layer. It is therefore easier to map data items to concepts by using the terms than by mapping data items directly to concepts. When terms have been excessively annotated, the data itself can be annotated almost automatically.

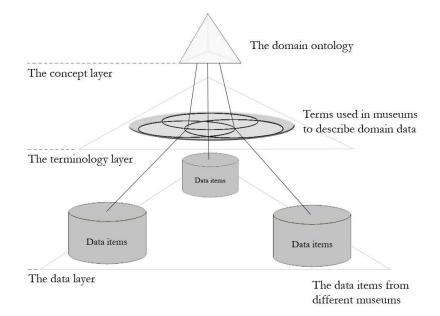


Fig. 2. The mapping of data items to the domain ontology through the terminology layer

In MUSEUMFINLAND a terminology is represented by a term ontology, where the notion of the term is defined by the class Term. The class Term has the properties of table 1. They are inherited by the term instances called *term cards*. A term card associates a term as a string with an URI in an ontology represented as the value of the property concept. Both singular and plural forms of the term string are stored explicitly for two reasons. First, this eliminates the need for Finnish morphological analysis that is complex even when making the singular/plural distinction. Second, singular and plural forms are sometimes used with different meaning in Finnish thesauri. For example, the plural term "operas" would typically refer to different compositions and the singular "opera" to the abstract art form. To make the semantic distinction at the term card level, the former term can be represented by a term card with missing singular form and the latter term with missing plural form. Property definition is a string representing the definition of the term. Property usage is used to indicate obsolete terms in the same way as the USE attribute is used in thesauri. Finally, the comment property can be filled to store any other useful information concerning the term, like context information, or the history of the term card.

A term ontology is represented by a Protégé-2000 project that consists of the Term class as an RDF Schema, term instances in RDF, and the referenced ontology represented as an included project. Two different methods were used in terminology creation:

1. Thesaurus to Taxonomy Transformation

Property	Meaning
singular	Singular form of the term as a string
plural	Plural form of the term
concept	URI of the concept in an ontology
definition	Definition of the term or info from a data source
usage	Value that tells whether the term is obsolete or in use
comment	Any additional information concerning the term

Table 1. Term card properties.

Some 6000 new term instances were created based on the Finnish cultural thesaurus MASA [7] that was converted into a domain ontology (taxonomy). A term card for each thesaurus entry was created and associated with the ontology class corresponding to the entry. For obsolete terms, the associated ontology resource can be found by the USE attribute value. For entries in singular form (e.g., abstract concepts such as "opera" and materials) the plural form is empty. For those entries in plural form whose singular form represents some other concept, the singular form should be empty. For other entries, both singular and plural forms are created. The morphological tool MachineSyntax² was used for creating the missing plural or singular forms for the term cards.

2. Term Ontology Population from Databases

New term cards are created automatically for unknown terms that are found in artifact record data. The created term cards are automatically filled with contextual information concerning the meaning of the term. This information helps the human editor to fill the concept property. For example, assume that one has an ontology M of materials and a related terminology T. To enhance the terminology, the material property values of a collection database can be read. If a material term not present in T is encountered, a term card with the new term but without a reference to an ontological concept can be created. A human editor can then define the meaning by making the reference to the ontology.

For efficiency reasons, the new terms are ranked by their frequency, so that the human editor can annotate the most used terms, and leave the most infrequent terms unannotated. This way the editor's work amount in relation to the coverage of the term ontology is optimized.

Figure 3 depicts the general term extraction process in MUSEUMFINLAND. The process involves a local process at each museum and a global process at MUSEUM-FINLAND. The tool Terminator extracts individual term candidates from the museum collection items presented in XML. The entity of one item is called an *XML card*. A human editor annotates ambiguous terms or terms not known by the system. The result is a set of new term cards. This set is included in the museum's local terminology and terms of global interest can be included in the global terminology of the whole system for other museums to use.

² http://www.conexor.fi/m_syntax.html

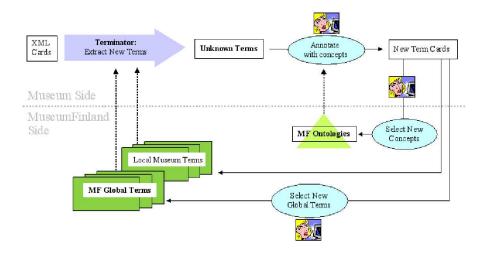


Fig. 3. Creating new term cards in MUSEUMFINLAND.

The global terminology consists of terms that are used in all the museums. It reduces the workload of individual museums, since these terms do not need to be included in local terminologies. The local term base is important because it makes it possible for individual museums to use and maintain their own terminologies.

The global term base can be extended when needed. For example, when creating new terms, it may occur that there is no appropriate concept in the ontologies that a new term can be associated with. In this case, the term is associated with a more general concept and a suggestion is made to MUSEUMFINLAND for extending the ontology later on with a more accurate concept.

The problem of the term creation approach described above is how to deal with free text descriptions. It is not very useful to regard field values that consist of long textual descriptions as single terms. For example "art poster" is a good term, but the term "A time-worn middle sized poster of a painting by Van Gogh" is not. This term probably wouldn't have any duplicates in the rest of the data and annotation the data item on the data layer (cf. figure 2) instead of annotating it as a term would be as simple and more natural.

4 Annotation Creation

The last step in the content creation process is the automatic annotation, which makes the data semantically interoperable. This can be done when the database contents have been transformed into coherent XML form, and the terminology mappings have been created.

In this paper, semantic interoperability means that the terms used in describing the data have to be interpreted semantically in a mutually consistent way. This is done by linking data values on the XML level, called *features*, to the ontological concepts on the

RDF level. In practice, the string-valued features that are expressed in the shared XML syntax are transformed into the Uniform Resource Identifiers (URI) of the corresponding classes and individuals in the ontologies.

The features of the data items fall in two categories: *literal features* and *ontological features*. Literal features are to be represented only as literal values on the RDF level. They are, for example, used in the user interface. Ontological features are values that need to be linked to not only literal values but also to ontological concepts (URI).

```
Let X be a set of XML cards with literal features L and ontological features P, having
values V (terms);
Let O be a set of ontologies;
Let Property-domain mapping d: P \rightarrow O map each ontological property to a domain
ontology;
Let Terminology mapping t: V, O \rightarrow S map the XML card feature values V of the
ontological property P to the classes and individuals S in O;
Result: A set R of RDF triples.
R := \emptyset;
foreach XML card x \in X do
    Create an RDF card instance i;
    foreach feature f \in P \cup L having value v do
         R := \{ \langle i, f \text{-literal}, v \rangle \} \cup R;
        if f \in P then
             R := \{ \langle i, f, s \rangle \} \cup R, where s = t(v, o) is a collection of resources
             in the underlying domain ontology o = d(f) so that s is found through
             terminology mapping;
        end
    end
end
```

Algorithm 1: Creating ontological annotations

The XML to RDF transformation can be done by algorithm 1. Each ontological feature is associated with a separate domain ontology by the property-domain mapping. For example, the material values of artifacts are found from a domain ontology of materials, place of usage feature values are found from a location ontology, and so on. This mapping can be used for disambiguating homonymous terms referring to resources in different ontologies. The algorithm creates for each XML card feature f, represented as an XML element, a corresponding RDF triple with a corresponding predicate name f-literal and literal object value. For ontological features, an additional triple is created whose predicate name is the name of the feature and the object value consists of URIs to the possible resources that the literal feature value may refer to according to the terminology t.

In MUSEUMFINLAND algorithm 1 is the basis of the semi-automatic annotation creation tool Annomobile (cf. figure 1). Annomobile gets XML cards as input and pro-

Ontological feature	Range	
Object type	Artifacts	
Material	Materials	
Creator	Actors	
Location of creation	Locations	
Time of creation	Times	
User	Actors	
Location of usage	Locations	
Situation of usage	Situations	
Collection	Collections	

Table 2. The ontological features of items in MUSEUMFINLAND.

duces the corresponding annotations in RDF format as output. The annotations follow an annotation schema that is expressed by an RDF Schema.

We have chosen fifteen different fields from the museum collection data records to be shown in the portal to the end-user. Nine of these features are ontological and hence linked to domain ontologies during the annotation process. The nine ontological features and their ranges, i.e. the domain ontology to which the feature is linked to, are presented in table 2. These ranges define the domains on which the disambiguation is based on. The nine ontological features used are described in some more detail in [6].

When mapping ontological feature values to URIs in domain ontologies, two problem situations may occur:

- **Unknown values.** The feature value may be unknown, i.e. there are no applicable term card candidates in the terminology. The solution to this is to map the feature value either to a more general term, e.g. to the root of the domain, or to an instance that represents all unknown cases. For example, if one knows that an artifact is created in some house in the city of Helsinki, but the address is unknown, one can create an instance called "unknown house" which is part of Helsinki and annotate the item with this instance.
- **Homonyms.** The problem of homonymous terms occurs only when there are homonyms within the content of one domain ontology. The simple solution employed in our work is to fill the RDF card with all potential choices, inform the human editor of the problem, and ask him to remove the false interpretations on the RDF card manually. Our first experiments seem to indicate, that at least in Finnish not much manual work is needed, since homonymy typically occurs between terms referring to different domain ontologies. However, the problem still remains in some cases and is likely to be more severe in languages like English having more homonymy.

Table 3 shows some statistical results were received from the annotation process. The annotation process was carried out while building MUSEUMFINLAND. The material came from three heterogeneous collection databases in three different museums. The number of museum collection items in the evaluations material totaled 6046, and every item had nine fields on average that needed to be linked to ontological concepts through the annotation process. All these nine fields could contain multiple literal val-

	Museum 1	Museum 2	Museum 3
Total of annotated museum items	1354	1682	3010
Total number of annotated features	12272	20797	20145
which means annotations per item	9,06	12,36	6,69
Items with homonyms	567	388	448
of which disambiguated	424	332	334
of which not disambiguated	143	56	114
Homonymous annotations	763	687	637
of which disambiguated	618	629	520
of which not disambiguated	145	58	117

Table 3. Results from annotating data in MUSEUMFINLAND.

ues, all of which should be linked to different ontological concepts. For example, the place of usage field could contain several location names.

The table indicates that homonyms do not occur too often in the data, but are mostly dispersed among items. It can be seen also that in most cases the homonyms belong to different domains. Hence, the simple disambiguation scheme based on feature value domains worked well in practice and not much human editing was needed after using Annomobile.

5 Discussion

5.1 Lessons Learned

A general problem encountered in the content work was that the original museum collection data in the databases was not systematically annotated. Various conventions are in use in different museum systems and museums. Automatic annotation was relatively easy when descriptions in the database tables are done in a consistent manner using thesauri and without inflecting words. However, the descriptions in many cases were given in more or less free text. For example, use of free text was common in data fields describing the techniques by which the artifacts were created. Furthermore, individual catalogers have used different terms and notations in cataloging. To handle these cases, the free text was tokenized into words or phrases which were then interpreted as keywords. This approach works, if term cards with ontological links are created from these keywords, and was adopted to both Terminator and Annomobile. The drawback here is, that if the vocabulary used in the free text is large, also the number of new term cards will be high and the manual workload in their annotation will be considerable. The vocabulary used in the MUSEUMFINLAND case, however, mostly conforms to the entries in the Finnish cultural thesaurus MASA, and this approach seems to be feasible. The homonymy problem is most severe in free text fields, since they are most prone to consist of conceptually general data where disambiguation cannot be based on the ontology to which the text field is related. Nonetheless, the Terminator and Annomobile tools proved out to be decent programs, annotating the data well enough for the purposes of the project.

5.2 Related Work

Lots of research has been done in annotating web pages or documents using manual or semiautomatic techniques and natural language processing, for example CREAM and Ont-O-Mat by[1] and the SHOE Knowledge Annotator [3].

Stojanovic et al. [11] present an approach that resembles ours in trying to create a mapping between a database and an ontology, but they haven't tackled the questions of integrating many databases or using global and local terminology to make the mapping inside a domain. Also [2] addresses the problems of mapping databases to ontologies, but their way of doing the mapping is very different from ours, trying to get the data dynamically out of the database and involving the database owner.

Also others have used the distinction of different layers of domain knowledge. In [10] the concepts-terms-data model has been used to define different elements used for creating an ontology out of a thesaurus.

The idea of annotating cultural contents in terms of multiple ontologies has already been explored, e.g. in [4]. Other ontology-related approaches used for indexing cultural content include Iconclass³[12] and Art and Architecture Thesaurus⁴ [8].

As far as we know, MUSEUMFINLAND is the first one to provide semantic enrichment through terminological interoperability among several content providers, and to the semantic extent described in this paper.

References

- 1. S. Handschuh, S. Staab, and F. Ciravegna. S-cream semi-automatic creation of metadata. In *Proceedings of EKAW 2002, LNCS*, pages 358–372, 2002.
- S. Handschuh, S. Staab, and R. Volz. On deep annotation. In *Proceedings of International* World Wide Web Conference, pages 431–438, 2003.
- J. Hefflin, J. Hendler, and S. Luke. Shoe: A knowledge representation language for internet applications. Technical report, Dept. of Computer Science, University of Maryland at College Park, 1999.
- L. Hollink, A. Th. Schreiber, J. Wielemaker, and B.J. Wielinga. Semantic annotation of image collections. In *Proceedings KCAP'03, Florida*, October, 2003.
- 5. E. Hyvönen, M. Junnila, S. Kettula, E. Mäkelä, S. Saarela, M. Salminen, A. Syreeni, A. Valo, and K. Viljanen. Finnish Museums on the Semantic Web. User's perspective on MuseumFinland. In Selected Papers from an International Conference Museums and the Web 2004 (MW2004), Arlington, Virginia, USA, 2004. http://www.archimuse.com/mw2004/papers/hyvonen/hyvonen.html.
- E. Hyvönen, M. Salminen, S. Kettula, and M. Junnila. A content creation process for the Semantic Web, 2004. Proceeding of OntoLex 2004: Ontologies and Lexical Resources in Distributed Environments, May 29, Lisbon, Portugal (forthcoming).
- 7. R. L. Leskinen, editor. Museoalan asiasanasto. Museovirasto, Helsinki, Finland, 1997.
- 8. T. Peterson. Introduction to the Art and Architechure thesaurus, 1994. http://shiva.pub.getty.edu.
- V. Raatikka and E. Hyvönen. Ontology-based semantic metadata validation. Number 2002-03 in HIIT Publications, pages 28–40. Helsinki Institute for Information Technology (HIIT), Helsinki, Finland, 2002. http://www.hiit.fi/publications/.

³ http://www.iconclass.nl

⁴ http://www.getty.edu/research/conducting_research/vocabularies/aat/

- 10. D. Soergel, B. Lauser, A. Liang, F. Fisseha, J. Keizer, and S. Katz. Reengineering thesauri for new applications: the agrovoc example. *Journal of Digital Information*, (4), 2004.
- L. Stojanovic, N. Stojanovic, and R. Volz. Migrating data-intensive web sites into the semantic web. In *Proceedings of the ACM Symposium on Applied Computing SAC-02, Madrid,* 2002, pages 1100–1107, 2002.
- 12. J. van den Berg. Subject retrieval in pictorial information systems. In *Proceedings of the 18th international congress of historical sciences, Montreal, Canada*, pages 21–29, 1995. http://www.iconclass.nl/texts/history05.html.